UNIT 2 GEOMETRY

(A) Main Concepts and Results

- A **line segment** corresponds to the shortest distance between two points. The line segment joining points A and B is denoted as \overline{AB} or as \overline{BA} . A ray with initial point A and a point B on it is denoted as AB. Line AB is denoted as AB.
- Two distinct lines in a plane that cross at a point are called **intersecting lines**, otherwise they are called **parallel lines**.
- Two rays with a common initial point form an **angle**.
- A simple closed curve made of line segments only is called a **polygon**.
- A polygon of three sides is called a **triangle** and that of four sides is called a **quadrilateral**.
- A polygon with all its sides equal and all its angles equal is called a **regular polygon**.
- A figure, every point of which is equidistant from a fixed point is called a **circle**. The fixed point is called its **centre** and the equal distance is called its **radius**.

(B) Solved Examples

In examples 1 and 2, write the correct answer from the given four options.

Example 1:	The number of diagonals of a pentagon is					
	(A) 3	(B) 4	(C) 5	(D) 10		
Solution:	Correct answer is (C).					

Example 2:	The number of diagonals of a triangle is					
	(A) 0	(B) 1	(C) 2	(D) 3		
Solution:	Correct an	swer is (A).				
In examples 3 and 4, fill in the blanks to make the statements true:						
Example 3:	A polygon of six sides is called a					
Solution:	Hexagon					
Example 4:	A triangle with all its sides of unequal lengths is called a triangle.					
Solution:	Scalene					
In examples 5 to 7, state whether the statements are true or false.						
Example 5:	Two non-parallel line segments will always intersect.					
Solution:	False (Hint: They will intersect, when they are produced)					
Example 6:	All equilateral triangles are isosceles also.					
Solution:	True					
Example 7:	Angle of 0°	⁾ is an acute ar	ngle.			
Solution:	False [Hi 0° and 90°		of acute	angle is between		
Example 8:	Is PQ the p	, PQ⊥AB and l perpendicular b nt AB? Why or	pisector of	P -		
Solution:	bisector because A	ot the perper of line segm O ≠ BO. [Note: cular bisector Q].	ent AB, AB is the	A O B Q Fig. 2.1		
Example 9:	In Fig. 2.2 all the righ	, if AC⊥BD, th nt angles.	nen name	A D		
Solution:		four right ang D , ∠APB , ∠l	•	B C Fig. 2.2		

22 EXEMPLAR PROBLEMS

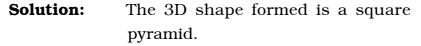
— |

MATHEMATICS

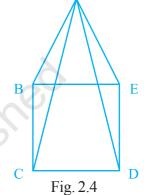
- **Example 10:** Is ABCD of Fig. 2.3 a polygon? If yes, what is the special name for it?
- **Solution:** Yes, it is a polygon, because it is a simple closed figure made of line segments only. It is a quadrilateral.

Fig. 2.3

Example 11: In Fig. 2.4, BCDE is a square and a 3D shape has been formed by joining the point A in space with the vertices B, C, D and E. Name the 3D shape and also its (i) vertices, (ii) edges and (iii) faces.



- (i) Vertices are A, B, C, D and E.
- (ii) Edges are AB, AC, AD, AE, BC, CD, DE and EB.
- (iii) Faces are: square BCDE and triangles ABC, ACD, ADE and ABE.



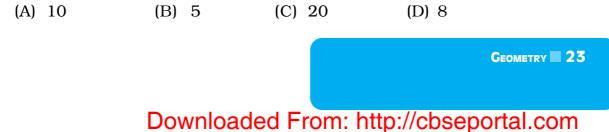
- **Example 12 :** Write the measure of smaller angle formed by the hour and the minute hands of a clock at 7 O' clock. Also, write the measure of the other angle and also state what types of angles these are.
- Solution : Measure of the required angle = $30^{\circ} + 30^{\circ} + 30^{\circ} + 30^{\circ} + 30^{\circ} + 30^{\circ} = 150^{\circ}$ Measure of the other angle = $360^{\circ} - 150^{\circ} = 210^{\circ}$

Angle of measure 150° is an obtuse angle and that of 210° is a reflex angle.

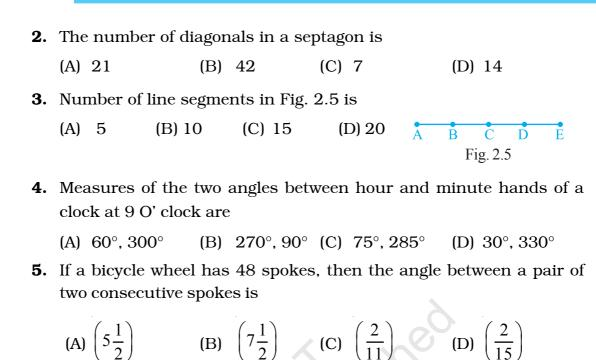
(C) Exercise

In each of the questions 1 to 16, out of four options only one is correct. Write the correct answer.

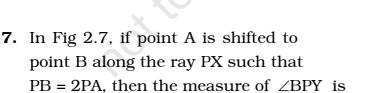
1. Number of lines passing through five points such that no three of them are collinear is



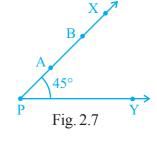




- **6.** In Fig. 2.6, \angle XYZ cannot be written as
 - (A) $\angle Y$ (B) $\angle ZXY$
 - (C) $\angle ZYX$ (D) $\angle XYP$



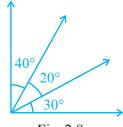
- (A) greater than 45° (B) 45°
- (C) less than 45° (D) 90°
- 8. The number of angles in Fig. 2.8 is
 - (A) 3 (B) 4
 - (C) 5 (D) 6



P

Fig. 2.6

Ž



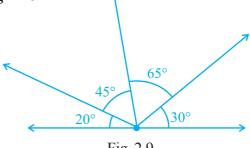


24 Exemplar Problems

MATHEMATICS

9. The number of obtuse angles in Fig. 2.9 is

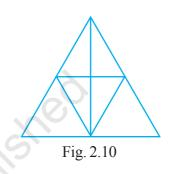
- (A) 2 (B) 3
- (C) 4 (D) 5





10. The number of triangles in Fig. 2.10 is

- (A) 10 (B) 12
- (C) 13 (D) 14

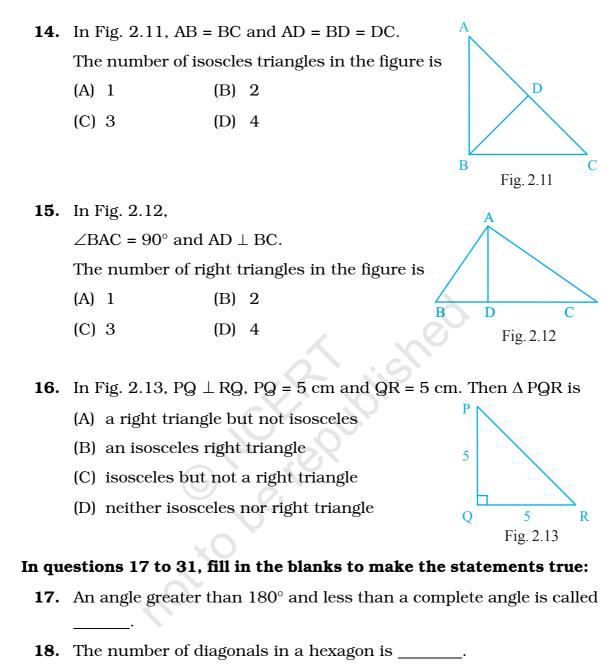


- **11.** If the sum of two angles is greater than 180°, then which of the following is not possible for the two angles?
 - (A) One obtuse angle and one acute angle
 - (B) One reflex angle and one acute angle
 - (C) Two obtuse angles
 - (D) Two right angles.
- **12.** If the sum of two angles is equal to an obtuse angle, then which of the following is not possible?
 - (A) One obtuse angle and one acute angle.
 - (B) One right angle and one acute angle.
 - (C) Two acute angles.
 - (D) Two right angles.
- **13.** A polygon has prime number of sides. Its number of sides is equal to the sum of the two least consecutive primes. The number of diagonals of the polygon is

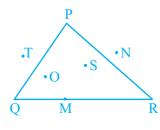
(A) 4 (B) 5 (C) 7 (D) 10

GEOMETRY 25

UNIT-2

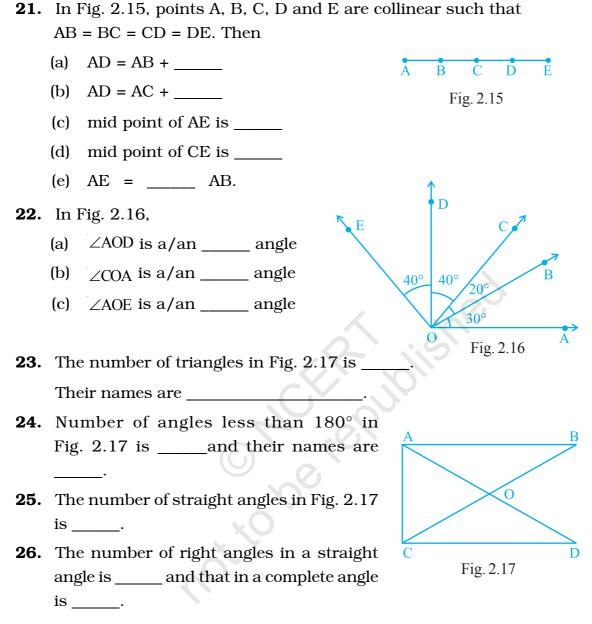


- **19.** A pair of opposite sides of a trapezium are _____
- **20.** In Fig. 2.14, points lying in the interior of the triangle PQR are _____, that in the exterior are _____ and that on the triangle itself are _____.

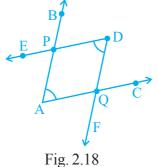




26 Exemplar Problems

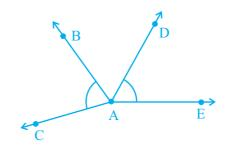


27. The number of common points in the two angles marked in Fig. 2.18 is _____.



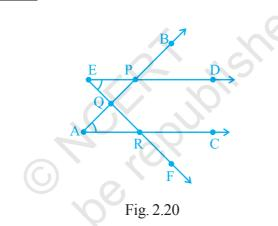
GEOMETRY 27

28. The number of common points in the two angles marked in Fig. 2.19 is _____.





29. The number of common points in the two angles marked in Fig. 2.20 _____.



30. The number of common points in the two angles marked in Fig. 2.21 is _____.

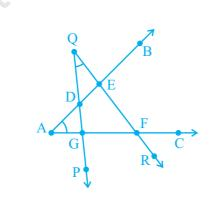


Fig. 2.21

31. The common part between the two angles BAC and DAB in Fig. 2.22 is _____.

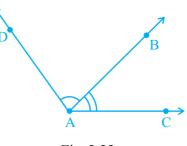
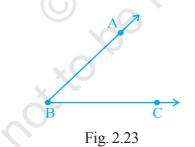


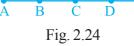
Fig. 2.22

State whether the statements given in questions 32 to 41 are true (T) or false (F):

- **32.** A horizontal line and a vertical line always intersect at right angles.
- **33.** If the arms of an angle on the paper are increased, the angle increases.
- **34.** If the arms of an angle on the paper are decreased, the angle decreases.
- **35.** If line PQ || line m, then line segment PQ || m
- **36.** Two parallel lines meet each other at some point.
- **37.** Measures of \angle ABC and \angle CBA in Fig. 2.23 are the same.



- **38.** Two line segments may intersect at two points.
- **39.** Many lines can pass through two given points.
- **40.** Only one line can pass through a given point.
- **41.** Two angles can have exactly five points in common.
- **42.** Name all the line segments in Fig. 2.24.



GEOMETRY 29

Ē

UNIT-2

43. Name the line segments shown in Fig. 2.25.

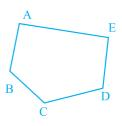
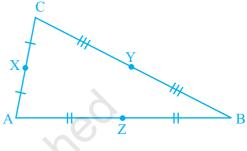


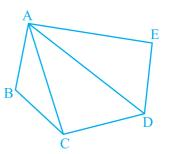
Fig. 2.25

44. State the mid points of all the sides of Fig. 2.26.





45. Name the vertices and the line segments in Fig. 2.27.





46. Write down fifteen angles (less than 180°) involved in Fig. 2.28.

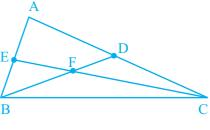
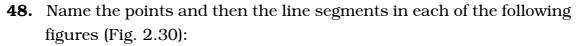


Fig. 2.28

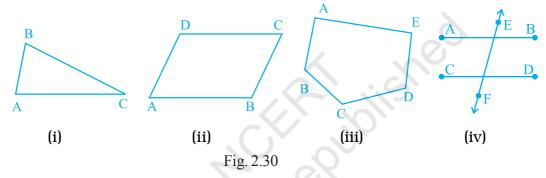
30 Exemplar Problems

- **47.** Name the following angles of Fig. 2.29, using three letters:
 - (a) ∠1
 - (b) ∠2
 - (c) ∠3
 - (d) ∠1 + ∠2
 - (e) ∠2 + ∠3
 - (f) $\angle 1 + \angle 2 + \angle 3$ (g) $\angle CBA \angle 1$

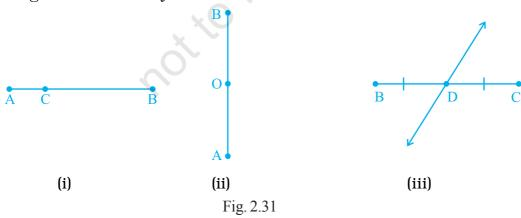


Β

Fig. 2.29



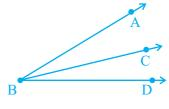
49. Which points in Fig. 2.31, appear to be mid-points of the line segments? When you locate a mid-point, name the two equal line segments formed by it.



- **50.** Is it possible for the same
 - (a) line segment to have two different lengths?
 - (b) angle to have two different measures?

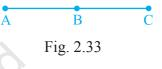
Geometry 31

51. Will the measure of ∠ABC and of ∠CBD make measure of ∠ABD in Fig. 2.32?





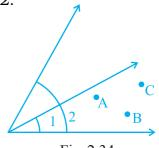
52. Will the lengths of line segment AB and line segment BC make the length of line segment AC in Fig. 2.33?



- **53.** Draw two acute angles and one obtuse angle without using a protractor. Estimate the measures of the angles. Measure them with the help of a protractor and see how much accurate is your estimate.
- 54. Look at Fig. 2.34. Mark a point
 - (a) A which is in the interior of both $\angle 1$ and $\angle 2$.
 - (b) B which is in the interior of only $\angle 1$.
 - (c) Point C in the interior of $\angle 1$.

Now, state whether points B and C lie in the

interior of $\angle 2$ also.





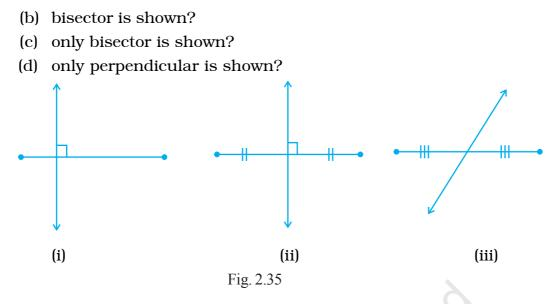
55. Find out the incorrect statement, if any, in the following:

An angle is formed when we have

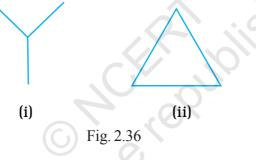
- (a) two rays with a common end-point
- (b) two line segments with a common end-point
- (c) a ray and a line segment with a common end-point
- **56.** In which of the following figures (Fig. 2.35),
 - (a) perpendicular bisector is shown?

32 EXEMPLAR PROBLEMS

MATHEMATICS

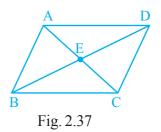


57. What is common in the following figures (i) and (ii) (Fig. 2.36.)?



Is Fig. 2.36 (i) that of triangle? if not, why?

- **58.** If two rays intersect, will their point of intersection be the vertex of an angle of which the rays are the two sides?
- **59.** In Fig. 2.37,
 - (a) name any four angles that appear to be acute angles.
 - (b) name any two angles that appear to be obtuse angles.



- **60.** In Fig. 2.38,
 - (a) is AC + CB = AB? (b) is AB + AC = CB?
 - (c) is AB + BC = CA?

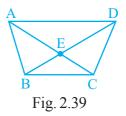
• • •





GEOMETRY 33

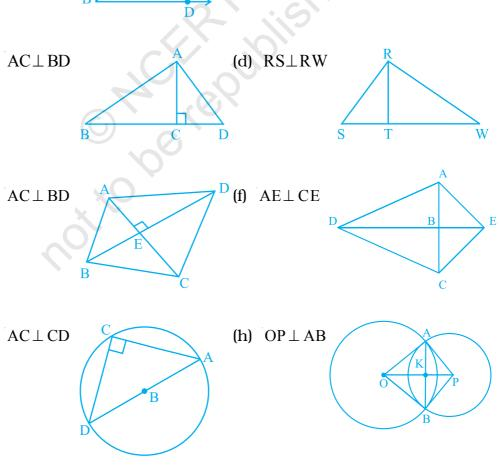
UNIT-2 **61.** In Fig. 2.39, (a) What is AE + EC? (b) What is AC – EC? (c) What is BD – BE? (d) What is BD – DE? Fig. 2.40: BA LBD A RT⊥ST (a) (b) В D (d) $RS \perp RW$ (c) $AC \perp BD$ D ^D (f) $AE \perp CE$ (e) $AC \perp BD$ В (g) $AC \perp CD$ (h) $OP \perp AB$ В



R

т

62. Using the information given, name the right angles in each part of

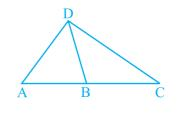


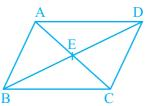


34 Exemplar Problems

MATHEMATICS

- 63. What conclusion can be drawn from each part of Fig. 2.41, if
 - (a) DB is the bisector of $\angle ADC$?






- (b) BD bisects∠ABC?
- (c) DC is the bisector of $\angle ADB$, CA \perp DA and CB \perp DB?



- 64. An angle is said to be trisected, if it is divided into three equal parts. If in Fig. 2.42, ∠BAC = ∠CAD = ∠DAE, how many trisectors are there for ∠BAE?
- A B C D E Fig. 2.42
- **65.** How many points are marked in Fig. 2.43?
- **66.** How many line segments are there in Fig. 2.43?
- **67.** In Fig. 2.44, how many points are marked? Name them.
- **68.** How many line segments are there in Fig. 2.44? Name them.



GEOMETRY 35

D

- **69.** In Fig. 2.45 how many points are marked? Name them.
- **70.** In Fig. 2.45 how many line segments are there? Name them.



D

Fig. 2.46

0

Fig. 2.47

Ē

Ā

В

Ρ

B

C

C

- **71.** In Fig. 2.46, how many points are marked? Name them.
- **72.** In Fig. 2.46 how many line segments are there? Name them.

73. In Fig. 2.47, O is the centre of the circle.

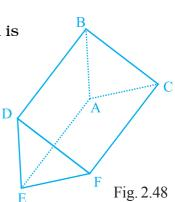
- (a) Name all chords of the circle.
- (b) Name all radii of the circle.
- (c) Name a chord, which is not the diameter of the circle.
- (d) Shade sectors OAC and OPB.
- (e) Shade the smaller segment of the circle formed by CP.

74. Can we have two acute angles whose sum is

- (a) an acute angle? Why or why not?
- (b) a right angle? Why or why not?
- (c) an obtuse angle? Why or why not?
- (d) a straight angle? Why or why not?
- (e) a reflex angle? Why or why not?

75. Can we have two obtuse angles whose sum is

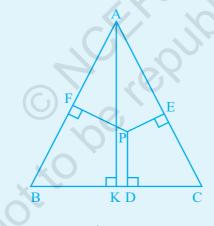
- (a) a reflex angle? Why or why not?
- (b) a complete angle? Why or why not?
- **76.** Write the name of
 - (a) vertices (b) edges, and
 - (c) faces of the prism shown in Fig. 2.48.



- 77. How many edges, faces and vertices are there in a sphere?
- **78.** Draw all the diagonals of a pentagon ABCDE and name them.

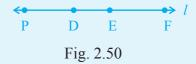
(D) Activities

- Activity 1: Observe questions 65 to 72. Can you find out the number of line segments, when the number of points marked on line segment is 7?, 9?, 10?.
- Activity 2: Copy the equilateral $\triangle ABC$ shown in Fig. 2.49 on your notebook.
 - (a) Take a point P as shown in the figure.
 - (b) Draw $PD \perp BC$, $PE \perp CA$ and $PF \perp AB$
 - (c) Also, draw $AK \perp BC$





Now, draw a line l, measure PD using a divider and ruler and mark it on line l as shown Fig. 2. 50.



Again measure PE with divider and mark it on the line l as DE (say). Again measure PF with divider and mark it on line l next to E as EF.

Geometry 37

Now check whether the length of AK and the length (PD + DE + EF) are the same!

DE

Fig. 2.51

Activity 3: Copy the isosceles triangle ABC shown in Fig. 2.51 on your notebook. Take a point E on BC and draw $EF \perp CA$ and EG $\perp AB$. Measure EF and EG and add them.

Draw $AD \perp BC$.

Check whether the sum of EF and EG is equal to AD with the help of ruler or with the help of divider.

C NOFRIC

38 Exemplar Problems

Rough Work

o horeoutotished

Geometry 39

Downloaded From: http://cbseportal.com



o hereoutolished

40 Exemplar Problems

— |