Class - X Session 2022-23 Subject - Mathematics (Basic) Sample Question Paper

Time Allowed: 3 Hours Maximum Marks: 80

General Instructions:

- 1. This Question Paper has 5 Sections A, B, C, D, and E.
- 2. Section A has 20 Multiple Choice Questions (MCQs) carrying 1 mark each.
- 3. Section B has 5 Short Answer-I (SA-I) type questions carrying 2 marks each.
- 4. Section C has 6 Short Answer-II (SA-II) type questions carrying 3 marks each.
- 5. Section D has 4 Long Answer (LA) type questions carrying 5 marks each.
- 6. Section E has 3 Case Based integrated units of assessment (4 marks each) with sub-parts of the values of 1, 1 and 2 marks each respectively.
- 7. All Questions are compulsory. However, an internal choice in 2 Qs of 2 marks, 2 Qs of 3 marks and 2 Questions of 5 marks has been provided. An internal choice has been provided in the 2 marks questions of Section E.
- 8. Draw neat figures wherever required. Take π =22/7 wherever required if not stated.

			Section A		
	Section A consists of 20 questions of 1 mark each.				
SN					Ma rks
1	If two positive intege numbers, then LCM	•	kpressed as p = ab² a	and $q = a^3b$; a, b being prime	1
	(a) ab	(b) a ² b ²	(c) a ³ b ²	(d) a ³ b ³	
2	What is the greatest possible speed at which a man can walk 52 km and 91 km in an exact number of hours?				1
	(a) 17 km/hours		(b) 7 km/hours		
	(c) 13 km/hours		(d) 26 km/hour	S	
3	If one zero of the quadratic polynomial $x^2 + 3x + k$ is 2, then the value of k is			1	
	(a) 10	(b) -10	(c) 5	(d) -5	
4	Graphically, the pair $6x - 3y + 10 = 0$ 2x - y + 9 = 0 represents two lines		py		1
	(a) intersecting at e	exactly one point.	(b) parallel.		
	(c) coincident.		(d) intersecting	at exactly two points.	



	NHOADED FROM :			
If the quadratic eq	$yuation x^2 + 4x + k = 0 ha$	as real and equal roots	s, then	1
(a) k < 4	(b) k > 4	(c) $k = 4$	(d) $k \ge 4$	
The perimeter of a	a triangle with vertices (0	0, 4), (0, 0) and (3, 0) i	s	1
(a) 5 units	(b) 12 units	(c) 11 units	(d) $(7 + \sqrt{5})$ units	
If in triangles ABC	and DEF, $\frac{AB}{DE} = \frac{BC}{FD}$, t	then they will be simila	ar, when	1
(a) ∠B = ∠E	(b) ∠A = ∠D	(c) ∠B = ∠D	(d) ∠A = ∠F	
In which ratio the	y-axis divides the line se	egment joining the poir	nts (5, -6) and (-1, -4)?.	1
(a) 1:5	(b) 5:1	(c) 1:1	(d) 1:2	
	_		A	1
(a) 25°	(b) 30°	(c) 40°	(d) 50°	
If $\sin A = \frac{1}{2}$, then t	he value of sec A is :			1
(a) $\frac{2}{\sqrt{3}}$	(b) $\frac{1}{\sqrt{3}}$	(c) $\sqrt{3}$	(d) 1	
$\sqrt{3} \cos^2 A + \sqrt{3} \sin^2 A$	² A is equal to			1
(a) 1	(b) $\frac{1}{\sqrt{3}}$	(c) $\sqrt{3}$	(d) 0	
The value of cos1	°.cos2°.cos3°.cos4°.	cos90° is		1
(a) 1	(b) 0	(c) – 1	(d) 2	
If the perimeter of	a circle is equal to that	of a square, then the r	atio of their areas is	1
(a) 22 : 7	(b) 14 : 11	(c) 7:22	(d) 11: 14	
If the radii of two circles are in the ratio of 4:3, then their areas are in the ratio of:				
(a) 4:3	(b) 8:3	(c) 16:9	(d) 9 : 16	
The total surface	area of a solid hemisphe	ere of radius 7 cm is :		1
(a) 447π cm ²	(h) 239π cm ²	(c) 174π cm ²	(d) 147π cm ²	
	(a) k < 4 The perimeter of a (a) 5 units If in triangles ABC (a) \angle B = \angle E In which ratio the (a) 1 : 5 In the figure, if Pawith centre O succeptal to (a) 25° If $\sin A = \frac{1}{2}$, then the (a) $\frac{2}{\sqrt{3}}$ $\sqrt{3} \cos^2 A + \sqrt{3} \sin^2 A$ (a) 1 The value of $\cos^2 A$ (a) 1 If the perimeter of (a) 22 : 7 If the radii of two (a) 4 : 3 The total surface as	The perimeter of a triangle with vertices (0 (a) 5 units (b) 12 units If in triangles ABC and DEF, $\frac{AB}{DE} = \frac{BC}{FD}$, the second (a) $\angle B = \angle E$ (b) $\angle A = \angle D$ In which ratio the y-axis divides the line second (a) 1:5 (b) 5:1 In the figure, if PA and PB are tangents the with centre O such that $\angle APB = 50^\circ$, the requal to (a) 25° (b) 30° If $\sin A = \frac{1}{2}$, then the value of $\sec A$ is: (a) $\frac{2}{\sqrt{3}}$ (b) $\frac{1}{\sqrt{3}}$ $\sqrt{3} \cos^2 A + \sqrt{3} \sin^2 A$ is equal to (a) 1 (b) $\frac{1}{\sqrt{3}}$ The value of $\cos 1^\circ$. $\cos 2^\circ$. $\cos 3^\circ$. $\cos 4^\circ$. (a) 1 (b) 0 If the perimeter of a circle is equal to that (a) 22:7 (b) 14:11 If the radii of two circles are in the ratio of (a) 4:3 (b) 8:3 The total surface area of a solid hemispherical contents and the solid hemispherical contents are a contents and the solid hemispherical contents are a contents	The perimeter of a triangle with vertices (0, 4), (0, 0) and (3, 0) in (a) 5 units (b) 12 units (c) 11 units If in triangles ABC and DEF, $\frac{AB}{DE} = \frac{BC}{FD}$, then they will be similar (a) $\angle B = \angle E$ (b) $\angle A = \angle D$ (c) $\angle B = \angle D$ In which ratio the y-axis divides the line segment joining the point (a) 1:5 (b) 5:1 (c) 1:1 In the figure, if PA and PB are tangents to the circle with centre O such that $\angle APB = 50^\circ$, then $\angle OAB$ is equal to (a) 25° (b) 30° (c) 40° If $\sin A = \frac{1}{2}$, then the value of $\sec A$ is: (a) $\frac{2}{\sqrt{3}}$ (b) $\frac{1}{\sqrt{3}}$ (c) $\sqrt{3}$ $\sqrt{3}\cos^2 A + \sqrt{3}\sin^2 A$ is equal to (a) 1 (b) $\frac{1}{\sqrt{3}}$ (c) $\sqrt{3}$ The value of $\cos 1^\circ$. $\cos 2^\circ$. $\cos 3^\circ$. $\cos 4^\circ$	The perimeter of a triangle with vertices $(0,4), (0,0)$ and $(3,0)$ is $(a) 5$ units $(b) 12$ units $(c) 11$ units $(d) (7 + \sqrt{5})$ units If in triangles ABC and DEF, $\frac{AB}{DE} = \frac{BC}{PD}$, then they will be similar, when $(a) \angle B = \angle E$ $(b) \angle A = \angle D$ $(c) \angle B = \angle D$ $(d) \angle A = \angle F$ In which ratio the y-axis divides the line segment joining the points $(5, -6)$ and $(-1, -4)$?. $(a) 1:5$ $(b) 5:1$ $(c) 1:1$ $(d) 1:2$ In the figure, if PA and PB are tangents to the circle with centre O such that $\angle APB = 50^\circ$, then $\angle OAB$ is equal to (a) 25° $(b) 30^\circ$ $(c) 40^\circ$ $(d) 50^\circ$ If $\sin A = \frac{1}{2}$, then the value of $\sec A$ is : (a) $\frac{2}{\sqrt{3}}$ $(b) \frac{1}{\sqrt{3}}$ $(c) \sqrt{3}$ $(d) 1$ $\sqrt{3} \cos^2 A + \sqrt{3} \sin^2 A$ is equal to (a) 1 $(b) \frac{1}{\sqrt{3}}$ $(c) \sqrt{3}$ $(d) 0$ The value of $\cos 1^\circ$. $\cos 2^\circ$. $\cos 3^\circ$. $\cos 4^\circ$





16	For the following di	stribution	:					1
	Class	0 - 5	5 - 10	10 - 15	15 - 20	20 - 25		
	Frequency	10	15	12	20	9		
	the upper limit of th	e modal (class is					
	(a) 10	(b) 1	5	(c) 20		(d) 25	
17	If the mean of the fe	ollowing o	distribution	n is 2.6, th	nen the va	lue of y is		1
	Variable (x)	1	2	3	4	5		
	Frequency	4	5	у	1	2		
	(a) 3	(b) 8	}	(c) 13		(d) 24	
18	A card is selected a being a red face ca		n from a w	ell shuffle	d deck of	52 cards.	The probability of its	1
	(a) $\frac{3}{26}$	(b) $\frac{3}{1}$	3.3	(c) $\frac{2}{13}$		(d) $\frac{1}{2}$	
	Direction for ques Assertion (A) is follo			•				
19	Assertion: If HCF	of 510 an	d 92 is 2,	then the	LCM of 51	0 & 92 is	32460	1
	Reason: as HCF(a,b) x LCM(a,b) = a x b							
	(a) Both Assertion (A) and Reason (R) are true and Reason (R) is the correct explanation of Assertion (A).							
	(b) Both Assertion (A) and Reason (R) are true but Reason (R) is not the correct explanation of Assertion (A).							
	(c) Assertion (A) is true but Reason (R) is false.							
	(d) Assertion (A) is	false but	Reason (R) is true.	1			
20	Assertion (A): The ratio in which the line segment joining (2, -3) and (5, 6) internally divided by x axis is 1:2.					1		
	Reason (R): as formula for the internal division is $\left(\frac{mx_2 + nx_1}{m+n}, \frac{my_2 + ny_1}{m+n}\right)$							
	(a) Both Assertion (A) and Reason (R) are true and Reason (R) is the correct explanation of Assertion (A).							
	(b) Both Assertion (A) and Reason (R) are true but Reason (R) is not the correct explanation of Assertion (A).							
	(c) Assertion (A) is true but Reason (R) is false.							
	(d) Assertion (A) is false but Reason (R) is true.							
	Section B							
	Section R consists of 5 questions of 2 marks each							1



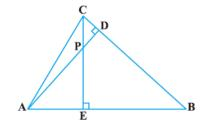


21	For what values of k will the following pair of linear equations have infinitely many
	solutions?

$$kx + 3y - (k - 3) = 0$$

$$12x + ky - k = 0$$

- 22 In the figure, altitudes AD and CE of Δ ABC intersect each other at the point P. Show that:
 - (i) $\triangle ABD \sim \triangle CBE$
 - (ii) ΔPDC ~ ΔBEC



2

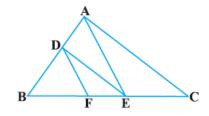
2

2

2

[OR]

In the figure, DE || AC and DF || AE. Prove that $\frac{BF}{FE} = \frac{BE}{EC}$



- 23 Two concentric circles are of radii 5 cm and 3 cm. Find the length of the chord of the larger circle which touches the smaller circle.
- If $\cot \theta = \frac{7}{8}$, evaluate $\frac{(1+\sin \theta) \ (1-\sin \theta)}{(1+\cos \theta) \ (1-\cos \theta)}$ 24
- 25 Find the perimeter of a quadrant of a circle of radius 14 cm.

	[OR]	2
	Find the diameter of a circle whose area is equal to the sum of the areas of the two circles of radii 24 cm and 7 cm.	
	Section C	
	Section C consists of 6 questions of 3 marks each.	
26	Prove that $\sqrt{5}$ is an irrational number.	3
27	Find the zeroes of the quadratic polynomial $6x^2 - 3 - 7x$ and verify the relationship between the zeroes and the coefficients.	3
28	A shopkeeper gives books on rent for reading. She takes a fixed charge for the first two days, and an additional charge for each day thereafter. Latika paid Rs 22 for a book kept for six days, while Anand paid Rs 16 for the book kept for four days. Find the fixed charges and the charge for each extra day.	3
	[OR]	
	Discuss A and Discuss 400 live are story a bishuran One agent starts from A and a settle of from D	

Places A and B are 100 km apart on a highway. One car starts from A and another from B at the same time. If the cars travel in the same direction at different speeds, they meet in 5

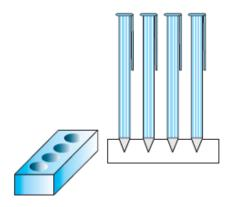




	DOWNLOADED FROM : https://cbseportal.com/					
	hours. If they travel towards each other, they meet in 1 hour. What are the speeds of the two cars?					
29	In the figure, PQ is a chord of length 8 cm of a circle of radius 5 cm. The tangents at P and Q intersect at a point T. Find the length TP.	3				
30	Prove that	3				
	$\frac{\tan \theta}{1 - \cot \theta} + \frac{\cot \theta}{1 - \tan \theta} = 1 + \sec \theta \csc \theta$					
	[OR]					
	If $\sin \theta + \cos \theta = \sqrt{3}$, then prove that $\tan \theta + \cot \theta = 1$					
31	Two dice are thrown at the same time. What is the probability that the sum of the two numbers appearing on the top of the dice is (i) 8? (ii) 13? (iii) less than or equal to 12?					
	Section D					
	Section D consists of 4 questions of 5 marks each.					
32	An express train takes 1 hour less than a passenger train to travel 132 km between Mysore and Bangalore (without taking into consideration the time they stop at intermediate stations). If the average speed of the express train is 11km/h more than that of the passenger train, find the average speed of the two trains.	5				
	[OR]					
	A motor boat whose speed is 18 km/h in still water takes 1 hour more to go 24 km upstream than to return downstream to the same spot. Find the speed of the stream.					
33	Prove that If a line is drawn parallel to one side of a triangle to intersect the other two sides in distinct points, the other two sides are divided in the same ratio. In the figure, find EC if $\frac{AD}{DB} = \frac{AE}{EC}$ using the above theorem.	5				



A pen stand made of wood is in the shape of a cuboid with four conical depressions to hold pens. The dimensions of the cuboid are 15 cm by 10 cm by 3.5 cm. The radius of each of the depressions is 0.5 cm and the depth is 1.4 cm. Find the volume of wood in the entire stand.

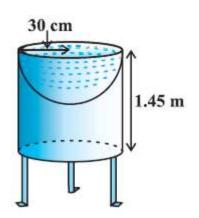


5

5

[OR]

Ramesh made a bird-bath for his garden in the shape of a cylinder with a hemispherical depression at one end. The height of the cylinder is 1.45 m and its radius is 30 cm. Find the total surface area of the bird-bath.



A life insurance agent found the following data for distribution of ages of 100 policy holders. Calculate the median age, if policies are given only to persons having age 18 years onwards but less than 60 years.

Age (in years)	Number of policy holders
Below 20	2
20-25	4
25-30	18
30-35	21
35-40	33
40-45	11
45-50	3
50-55	6
55-60	2

Section E

Case study based questions are compulsory.

36 | Case Study - 1

In the month of April to June 2022, the exports of passenger cars from India increased by 26% in the corresponding quarter of 2021–22, as per a report. A car manufacturing company planned to produce 1800 cars in 4th year and 2600 cars in 8th year. Assuming that the production increases uniformly by a fixed number every year.







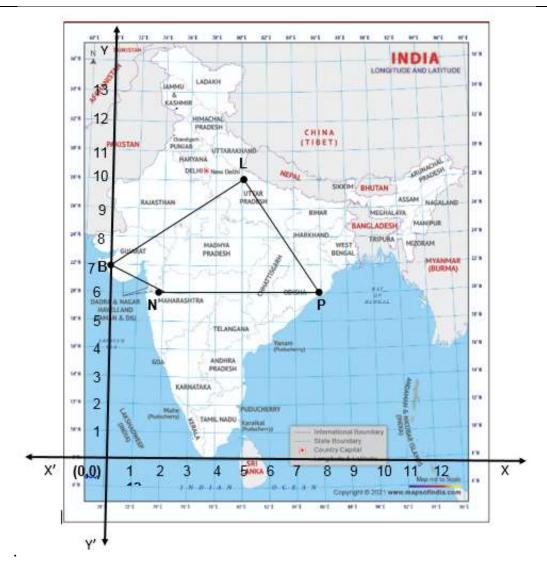
Based on the above information answer the following questions.

I.	Find the production in the 1 st year.	1
II.	Find the production in the 12 th year.	1
III.	Find the total production in first 10 years.	2
	[OR]	
	In how many years will the total production reach 31200 cars?	

37 | Case Study – 2

In a GPS, The lines that run east-west are known as lines of latitude, and the lines running north-south are known as lines of longitude. The latitude and the longitude of a place are its coordinates and the distance formula is used to find the distance between two places. The distance between two parallel lines is approximately 150 km. A family from Uttar Pradesh planned a round trip from Lucknow (L) to Puri (P) via Bhuj (B) and Nashik (N) as shown in the given figure below.





Based on the above information answer the following questions using the coordinate geometry.

I.	Find the distance between Lucknow (L) to Bhuj(B).	
II.	II. If Kota (K), internally divide the line segment joining Lucknow (L) to Bhuj (B) into 3:2 then find the coordinate of Kota (K).	
III.	Name the type of triangle formed by the places Lucknow (L), Nashik (N) and	
	Puri (P)	
	[OR]	
	Find a place (point) on the longitude (y-axis) which is equidistant from the points Lucknow (L) and Puri (P).	

38 | Case Study - 3

Lakshaman Jhula is located 5 kilometers north-east of the city of Rishikesh in the Indian state of Uttarakhand. The bridge connects the villages of Tapovan to Jonk. Tapovan is in Tehri Garhwal district, on the west bank of the river, while Jonk is in Pauri Garhwal district, on the east bank. Lakshman Jhula is a pedestrian bridge also used by motorbikes. It is a landmark of Rishikesh.



A group of Class X students visited Rishikesh in Uttarakhand on a trip. They observed from a point (P) on a river bridge that the angles of depression of opposite banks of the river are 60° and 30° respectively. The height of the bridge is about 18 meters from the river.



Based on the above information answer the following questions.

I.	Find the distance PA.	1
II.	Find the distance PB	
III.	Find the width AB of the river.	
	[OR]	
	Find the height BQ if the angle of the elevation from P to Q be 30°.	

